

VOL. 56, 2017

Guest Editors: Jiří Jaromír Klemeš, Peng Yen Liew, Wai Shin Ho, Jeng Shiun Lim Copyright © 2017, AIDIC Servizi S.r.I., ISBN 978-88-95608-47-1; ISSN 2283-9216



DOI: 10.3303/CET1756157

Evaluation of the Effectiveness of Low Cost Adsorbents from Oil Palm Wastes for Wastewater Treatment

Xin Jiat Lee, Billie Yan Zhang Hiew, Lai Yee Lee*, Suyin Gan, Suchithra Thangalazhy-Gopakumar

Department of Chemical and Environmental Engineering, Faculty of Engineering, University of Nottingham Malaysia Campus, Jalan Broga, 43500 Semenyih, Selangor, Malaysia laiyee-lee@nottingham.edu.my

In the present research, oil palm wastes such as palm kernel shell (PKS), empty fruit bunch (EFB) and palm oil sludge (POS) were converted into biochars through pyrolysis. The charred products of PKS (CPKS), EFB (CEFB) and POS (CPOS) were tested for batch adsorption of copper (Cu²⁺), lead (Pb²⁺) and cadmium (Cd²⁺). Their adsorption performances were compared with the respective un-charred form, i.e. the biosorbents. The adsorption equilibrium was evaluated by varying initial metal concentration. Experimental data were analysed by Langmuir, Freundlich, Temkin and Dubinin-Radushkevich models. It was found that for Cu²⁺ removal by POS and Pb²⁺ removal by CPOS, the equilibria were best represented by Langmuir model exhibiting the smallest sum of normalised error (SNE). For Cd²⁺ adsorption onto POS, the equilibrium was best fitted by Freundlich model with the lowest value of SNE.

1. Introduction

Rapid industrialisation in Malaysia has caused greater heavy metal contamination of the aquatic environment. Heavy metals have always been one of the most significant pollutant groups in wastewater due to their non-biodegradability and high toxicity characteristics. The main sources of heavy metal pollution in the water environment are anthropogenic activities such as electroplating, electronics and semiconductor sectors, agricultural activities, shipping activities and mining industry (Shazili et al., 2006). Heavy metals such as Cu²⁺, Pb²⁺, Cd²⁺, zinc (Zn²⁺) and nickel (Ni²⁺), are often discharged at level exceeding the allowable discharge standard (Alkarkhi et al., 2008). These harmful metal ions are highly soluble which make them easily absorbed by living organisms. Contact with these heavy metals can bring about various adverse health effects such as liver damage, kidney damage, dermatitis and cancer (Chowdhury et al., 2016).

To date, numerous techniques are available for treatment of wastewater contaminated by heavy metals which include chemical precipitation, coagulation, membrane filtration and ion-exchange. These treatment methods are associated with drawbacks such as high capital and operational costs, low efficiencies and generation of secondary sludge (Lam et al., 2016). Adsorption technique provides a better alternative for heavy metals removal as it is easier to operate, cost-effective and the spent adsorbent can be regenerated for re-use (Fu et al., 2011). Due to its technological flexibility, numerous adsorbing materials have been tested for their heavy metals removal efficiencies, such as Pequi fruit skin (Seolatto et al., 2012), *Salvinia Natans* (Lima et al., 2014), and spent coffee grounds (Lavecchia et al., 2016).

In Malaysia, the oil palm species found in the plantation are mainly *Elaeis guineensis*, which are also known for their high yield of palm oil. Despite being one of the most lucrative industries in Malaysia, palm oil industry generates large amount of solid and liquid wastes which are difficult to dispose of. For every 1 kg of crude palm oil produced, approximately 4 kg of waste materials are generated (Sulaiman et al., 2011). Of the oil palm residues, palm kernel shell (PKS), empty fruit bunch (EFB) and palm oil sludge (POS) are among the most cumbersome wastes to be handled. These materials are wastes in industrial scale which contain lignocellulosic materials, making them excellent precursors for biosorbent and biochar synthesis. While oil palm wastes may be used as biosorbent, their conversion to biochars can be beneficial in terms of increased total surface area and extended storage lifespan. Data on comparison of adsorption performance of oil palm

waste biosorbents with that of their charred forms are scarce in the literature. This research work explores the potential of converting oil palm wastes into value added products, such as biosorbents and biochars, for application in wastewater treatment. The adsorption equilibrium of the oil palm waste-based biosorbent was compared with that of the biochar. The main focus of this study was to establish the biosorption model for removal of heavy metal in industrial wastewater.

2. Methodology

2.1 Biosorbents and biochars preparation

Oil palm wastes of PKS, EFB and POS were collected from Seri Ulu Langat Palm Oil Mill Sdn. Bhd., Dengkil, Selangor, Malaysia. All collected materials were washed with distilled water and dried in an oven (Memmert) for 72 h at 80 °C. They were then cut into smaller pieces using a sieve grinder (Retsch) and sieved to obtain particles with sizes ranging from 0.5 – 2 mm. The dried PKS, EFB and POS particles were pyrolysed for 1 h under nitrogen atmosphere. The three charred products were thereafter denoted as charred PKS (CPKS), charred EFB (CEFB) and charred POS (CPOS). Proximate analysis was performed using thermogravimetric analyser (TGA, Mettler Toledo). To evaluate the adsorption potential, the prepared adsorbents were tested on removal of Cu²⁺, Pb²⁺ and Cd²⁺ in aqueous solution. A series of Erlenmeyer flasks containing 50 mL of heavy metal solutions of different concentrations (10 - 300 mg/L) were contacted with 0.5 g of adsorbent. The solutions were shaken in a waterbath shaker (Protech) for 4 h at 100 rpm and 30 °C. Thereafter, the solution was filtered and the final concentration was determined by atomic absorption spectrophotometer (Perkin-Elmer AA400). The percentage removal (R, %) and adsorption capacity (q_e, mg/g) were determined by Eq(1) and Eq(2),

$$R(\%) = \frac{C_0 - C_e}{C_0} \times 100\%$$
 (1)

$$q_e = \frac{(C_0 - C_e)V}{W} \tag{2}$$

where C_0 and C_e (mg/L) are the initial and final concentrations, V (L) is the solution volume and W (g) is the adsorbent mass. Experimental adsorption data were fitted to adsorption isotherm models such as Langmuir, Freundlich, Temkin and Dubinin-Radushkevich (D-R) models (Table 1). Langmuir model assumes monolayer sorption occurring on homogenous sites (Langmuir, 1918). The favourability of adsorption can be assessed by Hall separation factor, R_L (dimensionless) (Hall et al., 1966) whereby the process is irreversible if $R_L = 0$, favourable if $0 < R_L < 1$, linear if $R_L = 1$ and unfavourable if $R_L > 1$. Freundlich model considers the adsorption energy reduces exponentially with increase in surface coverage of the adsorbent (Freundlich, 1906). Temkin model assumes that the adsorption energy reduces linearly with an increase in degree of completion of sites (Temkin and Pyzhev, 1940). D-R model assumes adsorption occurs on heterogeneous solid surface (Dubinin et al., 1947). The model parameters were determined by non-linear regression using Microsoft Excel Solver based on the error functions listed in Table 1. The criteria for selecting the optimum model parameters was based on smallest SNE value (Lee et al., 2015).

3. Results and discussion

The thermal stability of PKS, EFB and POS was evaluated by TGA, in which the samples were heated at 5 $^{\circ}$ C/min. Figure 1 shows the TGA plots for PKS, EFB and POS. The stages of mass loss were in the following order: moisture removal (25 – 110 $^{\circ}$ C) and devolatilisation (110 – 800 $^{\circ}$ C) under a nitrogen purge (50 mL/min), as well as combustion (800 – 900 $^{\circ}$ C) under oxidative condition. The final remaining mass was the ash content. PKS, EFB and POS had moisture contents of 4.53, 3.47 and 5.67 %, respectively. Among the three samples, EFB contained the highest volatile compounds (72.88 %) compared to PKS and POS. PKS was found to be the more promising precursor for biochar as its fixed carbon content (24.91 %) was the highest, followed by EFB and POS.

Figure 2 depicts the effect of initial metal concentration on adsorption capacities of Cu²⁺, Pb²⁺ and Cd²⁺ onto the different biosorbents and biochars. As the initial concentration was increased, the adsorption capacities for heavy metals were increased. This was because at higher heavy metal concentration, a stronger concentration gradient would be formed which could overcome the mass transfer resistance between the solid and liquid phases during adsorption. Adsorbents such as PKS, EFB, CPKS and CEFB reached a plateau at the lower range of initial concentrations and further increment of initial concentration showed no improvement on their adsorption capacities. This trend indicated that the adsorbents might have limited sorption sites.

Table 1: Equilibrium isotherm and error functions.

| Model/ Error Function | Equation | Reference |
|---|---|------------------------|
| Langmuir | $q_e = \frac{q_m K_L C_e}{1 + K_L C_e}$ | (Langmuir, 1918) |
| Hall separation factor | $R_L = \frac{1}{1 + K_L C_0}$ | (Hall et al., 1966) |
| Freundlich | $q_e = K_F C_e^{\frac{1}{n}}$ | (Freundlich, 1906) |
| Temkin | $q_{_{\theta}} = \frac{RT}{B} \log AC_{_{\theta}}$ | (Temkin et al., 1940) |
| Dubinin-Radushkevich | $q_e = q_{DR} \exp(-\beta \varepsilon^2)$ | (Dubinin et al., 1947) |
| Marquardt's percent standard deviation (MPSD) | $100\sqrt{\frac{1}{n_{s} - p} \sum_{i=1}^{N} \left(\frac{q_{e, exp} - q_{e, cal}}{q_{e, exp}}\right)^{2}}$ | (Marquardt,1963) |
| Chi-square (χ^2) | $\sum_{i=1}^{N} \frac{(\boldsymbol{q}_{e, \text{exp}} - \boldsymbol{q}_{e, \text{cal}})^2}{\boldsymbol{q}_{e, \text{cal}}}$ | (Ho, 2004) |
| Average relative error (ARE) | $\frac{100}{n_{\mathcal{S}}} \sum_{i=1}^{N} \left \frac{q_{e,\exp} - q_{e,cai}}{q_{e,\exp}} \right $ | (Ng et al., 2003) |
| Sum of absolute errors (EABS) | $\sum_{i=1}^{N}\left oldsymbol{q}_{	ext{e,exp}}-oldsymbol{q}_{	ext{e,cal}} ight _{i}$ | (Ho et al., 2002) |
| Sum of the squares of the errors (ERRSQ) | $\sum_{i=1}^{N} \left(q_{e, \exp} - q_{e, \operatorname{cal}} \right)_{i}^{2}$ | (Ho et al., 2002) |
| Residual root mean square error (RSME) | $\sqrt{\frac{1}{n_{s}-2}\sum_{i=1}^{N}\left(q_{e, exp}-q_{e, cal}\right)^{2}}$ | (Hadi et al., 2010) |

Nomenclature: q_m (mg/g) – Langmuir maximum adsorption capacity, K_L (L/mg) – Langmuir binding energy, K_F ((mg/g)(L/mg)^{1/n}) – Freundlich constant, n (dimensionless) – Freundlich exponent, A (L/mg) – maximum binding energy, B (J/mol) – Temkin constant related to the variation of adsorption heat, R (8.314 J/mol K) – universal gas constant, T (K) – absolute temperature, q_{DR} (mg/g) – D-R maximum adsorption capacity, β (g²/J²) – activity coefficient related to adsorption energy, ϵ (= RT/M log (1+1/C_e), J/g) – Polanyi potential, M (g/mol) – adsorbate molar weight, $q_{e,exp}$ (mg/g) – experimental equilibrium adsorption capacities, $q_{e,cal}$ (mg/g) – calculated equilibrium adsorption capacities based on isotherm models, n_s – number of data and p – number of isotherm parameters.

The adsorption isotherms, both experimentally and theoretically derived, are plotted in Figure 3. From the plots, the adsorption capacity of the adsorbents was evaluated. It was found that most biochars exhibited lower adsorption capacities when compared to their un-charred form. This suggests that pyrolysing the raw biomasses has not improved the adsorption performances for the heavy metals assayed. The reduction in adsorption performance of the biochars might be due to elimination of some chemical functional groups present in the raw biomasses. It is known that chemical functional groups play an important role in binding heavy metals. POS showed the highest adsorption capacities for Cu²⁺ (14 mg/g) and Cd²⁺ (25 mg/g). Among the three biochars, CPOS showed the highest adsorption capacity for Pb2+ (19 mg/g). With regard to the isotherm curves, most of the heavy metal adsorptions onto the biosorbents and biochars exhibited a convex trend, indicating that their adsorption processes were favourable. The adsorption of Pb2+ onto POS was unfavourable as indicated by its concave upward isotherm (McCabe et al., 2005). The adsorption of Pb2+ onto CPOS exhibited a convex curve and hence pyrolysis has improved the adsorption favourability of Pb2+ on CPOS. These sludge-based adsorbents showed promising results in heavy metals removal. To further assess the maximum adsorption capacity, the experimental data of Cu²⁺ adsorption onto POS, Pb²⁺ onto CPOS and Cd²⁺ onto POS were fitted with equilibrium isotherms such as Langmuir, Freundlich, Temkin and D-R models. As can be seen in Table 2, the adsorption of Cu2+ onto POS and Pb2+ onto CPOS were well-represented by Langmuir model because of their SNE smallest values. This indicates that uptake of the heavy metals is likely to be governed by monolayer adsorption onto POS and CPOS. Their q_m values were in close proximity with

the experimental values along with the R_L values which were within the region of adsorption favourability. The adsorption of Cd^{2+} by POS was however best correlated with Freundlich model with the smallest SNE, K_F of 2.826 $(mg/g)(L/mg)^{1/n}$ and n of 2.226 which was greater than unity. This implied that Cd^{2+} was favourably adsorbed onto the surface of POS.

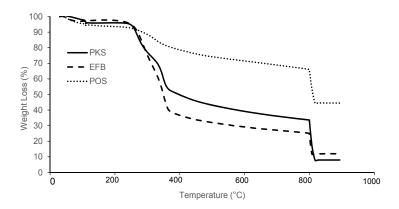


Figure 1: Thermogravimetric plot of PKS (solid line), EFB (dash line) and POS (round dot line).

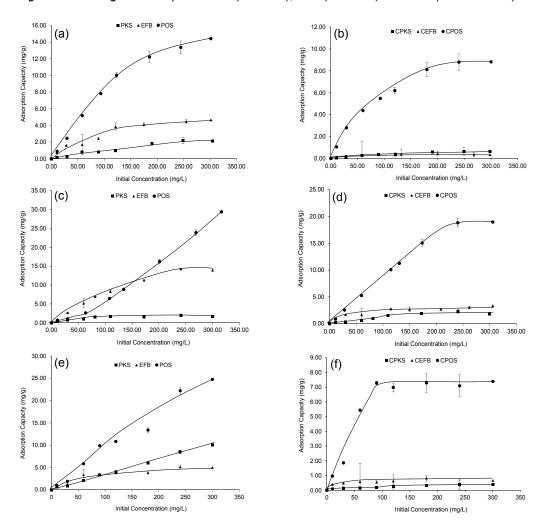


Figure 2: The effect of initial concentration on the adsorption capacities of (a) Cu^{2+} , (b) Pb^{2+} and (c) Cd^{2+} onto different biosorbents, and of (d) Cu^{2+} , (e) Pb^{2+} and (f) Cd^{2+} onto different biochars.

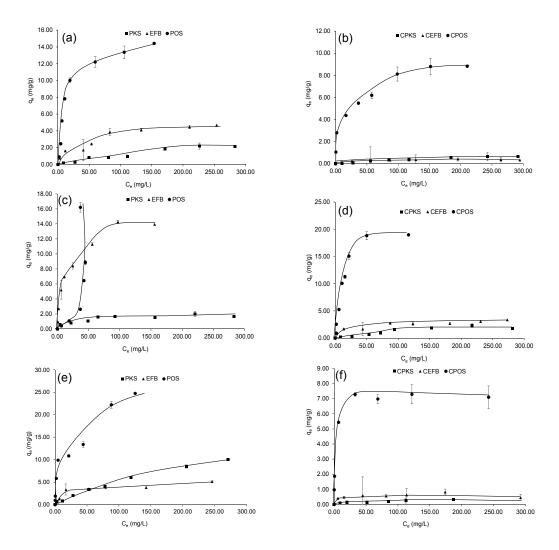


Figure 3: The isotherm plots of (a) Cu^{2+} , (b) Pb^{2+} and (c) Cd^{2+} adsorption onto different biosorbents, and of (d) Cu^{2+} , (e) Pb^{2+} and (f) Cd^{2+} adsorption onto different biochars.

Table 2: SNE analysis for Langmuir, Freundlich, Temkin and D-R models.

| Model | Model parameters | Adsorption Matrix | | |
|------------|--------------------------------------|-------------------------|--------------------------|-------------------------|
| | | Cu ²⁺ on POS | Pb ²⁺ on CPOS | Cd ²⁺ on POS |
| Langmuir | q _m (mg/g) | 16.56 | 25.64 | 20.65 |
| | K _L (L/mg) | 0.0521 | 0.0441 | 0.1274 |
| | R_L | 0.0601 | 0.0703 | 0.0255 |
| | SNE | 1.369 | 1.383 | 4.781 |
| Freundlich | K_F ((mg/g)(L/mg) ^{1/n}) | 1.457 | 1.747 | 2.826 |
| | N | 2.064 | 1.811 | 2.226 |
| | SNE | 9.308 | 7.512 | 2.027 |
| Temkin | B (J/mol) | 732.7 | 477.7 | 981.2 |
| | A (L/mg) | 0.6199 | 0.5709 | 11.26 |
| | SNE | 2.469 | 2.550 | 2.717 |
| D-R | q _{DR} (mg/g) | 12.54 | 18.11 | 23.32 |
| | $B(g^2/J^2)$ | 0.0291 | 0.5030 | 0.2487 |
| | SNE | 3.277 | 3.478 | 8.870 |

4. Conclusions

Pyrolysis of PKS, EFB and POS was successfully carried out. TGA results showed that PKS had high potential to be developed as biochars. The biosorbents and obtained biochars were tested on the removal of Cu²⁺, Pb²⁺ and Cd²⁺ in batch mode. The results indicated that Cu²⁺ and Cd²⁺ were best removed by POS while Pb²⁺ was best removed by CPOS. The equilibria of Cu²⁺ adsorption onto POS and Pb²⁺ onto CPOS were well represented by Langmuir model while the equilibrium of Cd²⁺ adsorption onto POS was well correlated to Freundlich model.

Acknowledgements

The authors gratefully acknowledge the financial support provided by Fundamental Research Grant Scheme (FRGS/1/2015/SG06/UNIM/02/1) and Faculty of Engineering, University of Nottingham Malaysia Campus.

References

- Alkarkhi A.F.M., Ahmad A., Ismail N., Easa A.M., 2008, Multivariate analysis of heavy metals concentrations in river estuary, Environmental Monitoring and Assessment 143, 179-186.
- Chowdbury S., Mazumder M.A., A-Attas O., Husain T., 2016, Heavy metals in drinking water: Occurrences, implications, and future needs in developing countries, Science of the Total Environment 569-570, 476-488.
- Dubinin M.M., Radushkevich L.V., 1947, The equation of the characteristic curve of the activated charcoal, Proceedings of the Academic of Sciences USSR 55, 331-333.
- Freundlich H.M.F., 1906, Over the adsorption in solution, J. Phys. Chem. 57, 385-470.
- Fu F., Wang Q., 2011, Removal of heavy metal ions from wastewaters: A review, Journal of Environmental Management 92, 407-418.
- Hadi M., Samarghandi, M.R., McKay G., 2010, Equilibrium two-parameter isotherms of acid dyes sorption by activated carbons: Study of residual errors, Chemical Engineering Journal 160, 408-416.
- Hall K.R., Eagleton L.C., Acrivos A., Vermeulen T., 1966, Pore and solid diffusion kinetics in fixed-bed adsorption under constant-pattern condition, Industrial and Engineering Chemistry Fundamental 5, 212-213.
- Ho Y.S., Porter J.F., Mckay G., 2002, Equilibrium isotherm studies for the sorption of divalent metal ions onto peat: copper, nickel and lead single component systems, Water, Air, and Soil Pollution 141, 1-33.
- Ho Y.S., 2004, Selection of optimum sorption isotherm, Carbon 42, 2115-2116.
- Lam Y.F., Lee L.Y., Chua, S.J., Lim S.S., Gan S., 2016, Insights into the equilibrium, kinetic and thermodynamics of nickel removal by environmental friendly *Lansium domesticum* peel biosorbent, Ecotoxicology and Environmental Safety 127, 61-70.
- Langmuir I., 1918, The adsorption of gases on plane surfaces of glass, mica and platinum, Journal of the American Chemical Society 40, 1361-1403.
- Lavecchia R., Medici F., Patterer M.S., Zuorro A., 2016, Lead Removal from Water by Adsorption on Spent Coffee Grounds, Chemical Engineering Transactions 47, 295-300.
- Lee X.J., Chemmangattuvalappil N., Lee L.Y., 2015, Adsorptive removal of salicylic acid from aqueous solutions using new graphene-based nanosorbents, Chemical Engineering Transactions 45, 1387-1392.
- Lima L.K.S., Silva J.F.L., Silva M.G.C., Vieira M.G.A., 2014, Lead Biosorption by *Salvinia Natans* biomass: Equilibrium Study, Chemical Engineering Transactions 38, 97-102.
- Marquardt D.W., 1963, An algorithm for least-squares estimation of nonlinear parameters, Journal of the Society for Industrial and Applied Mathematics 11, 431-441.
- McCabe W.L., Smith J.C., Harriott P., 2005, Unit operations of chemical engineering, Seventh Edition, McGraw Hill, New York, United States.
- Ng J.C.Y., Cheung W.H., McKay G., 2003, Equilibrium studies for the sorption of lead from effluents using chitosan, Chemosphere 52, 1021-1030.
- Seolatto A.A., Filho C.J.S., Mota D.L.F., 2012, Evaluation of the Efficiency of Biosorption of Lead, Cadmium, and Chromium by the Biomass of Pequi Fruit Skin (*Caryocar brasiliense Camb*.), Chemical Engineering Transactions 27, 73-78.
- Shazili N.A.M., Yunus K., Ahmad A.S., Abdullah N., Rashid M.K.A., 2006, Heavy metal pollution status in the Malaysian aquatic environment, Aquatic Ecosystem Health & Management 9 (2), 137-145.
- Sulaiman F., Abdullah N., Gerhauser H., Shariff A., 2011, An outlook of Malaysian energy, oil palm industry and its utilization of wastes as useful resources, Biomass and Bioenergy 35, 3775-3786.
- Temkin M.I., Pyzhev V.M., 1940, Kinetics of ammonia synthesis on promoted iron catalyst, Acta Physiochim. USSR 12, 327-356.